PROCESS VIRTUAL MEMORY

CS124 – Operating Systems Spring 2024, Lecture 15

Programs and Memory

- Programs perform many interactions with memory...
 - Accessing variables stored at specific memory locations
 - Calls to functions that reside at specific memory locations
- Source code usually doesn't include absolute addresses
 - Rather, programs use symbols to refer to variables, functions, etc.
- At some point between compiling and running a program, addresses must be assigned to functions and variables
- Ultimately, the operating system must specify how executable programs must be laid out in memory
 - The OS is responsible for loading a binary program and running it
 - The OS is responsible for resolving references to shared libraries
- Specification is called application binary interface (ABI)

Programs and Memory (2)

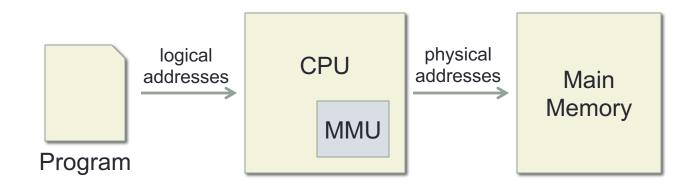
- If the locations of functions and data can be set at compile time, the compiler can generate absolute code
 - Code that contains absolute addresses of functions and data
- If a program's location can vary from invocation to invocation, compiler must generate relocatable code
 - The final binding of symbols to their addresses occurs at load time
 - The loader updates the image of the binary program in memory, based on where the program will actually be loaded
 - To support this, programs must include details of what symbols are used in the program, and where they are referenced in the binary
- Programs can also be compiled to produce position independent code
 - All accesses are relative to the start of the binary in memory
 - The program determines its own starting address at runtime

Programs and Memory (3)

- UNIX Executable and Linkable Format (ELF) supports both absolute and relocatable binary programs
- On 32-bit Linux:
 - "Executable object files" are positioned at an absolute starting address of 0x08048000
 - "Relocatable object files" (.o files produced during compilation) include extra details specifying the locations of function and memory accesses within the binary file
 - Shared libraries are compiled with position-independent code
- Windows Portable Executable (PE) format also supports both absolute and relocatable programs
 - Windows programs are compiled relative to a preferred base address (absolute position)
 - If a program can't be loaded at its preferred base address for some reason, it can be relocated at runtime (called "rebasing")

Programs and Memory (4)

- The addresses used by programs are **virtual addresses** (logical addresses)
 - The range of addresses a program uses is called its virtual address space
- The computer memory receives physical addresses
- The processor translates virtual addresses to physical addresses via the Memory Management Unit (MMU)
 - The nature of the processor's MMU governs how this translation takes place



Why Virtual Memory?

- Virtual memory has several benefits
- Frequently talk about process isolation:
 - A process should be protected from access or manipulation by other processes on the system, unless the process specifically allows collaboration with other processes
- By running processes in separate address spaces, it's impossible for them to access each other's data
 - (...unless the processes arrange to do so, of course)
 - Each process' virtual address space is mapped to a separate region of the computer's physical address space
 - Only the kernel can directly manipulate this mapping; processes are not allowed to do so

Why Virtual Memory? (2)

- Virtual memory also greatly simplifies the design of the operating system's application binary interface (ABI):
 - If every process has its own virtual address space, different processes can use the same virtual addresses without a problem
- All binary programs can be laid out using the same basic structure and pattern
- e.g. 32-bit Linux:
 - Program text always starts at virtual address 0x08048000
 - Process stack always grows downward from 0xc0000000
 - (ignoring Address-Space Layout Randomization / ASLR)

• Without virtual addressing, this would be impossible

Why Virtual Memory? (3)

- A third benefit for virtual memory is that it allows the OS to move processes from memory to disk, and vice versa
 - Mechanism is called swapping
- A program must be in main memory to run, but processes aren't always ready to run...
 - When a process is blocked or suspended, OS can swap it from memory to a backing store (e.g. a hard disk)
 - Most or all of the process' context is saved to disk
- When the scheduler switches to a new process, the dispatcher checks to see if the process is in memory
 - If not, the dispatcher can swap in the process and begin running it
 - If there isn't enough room, the dispatcher can swap out other processes from memory to the backing store

Swapping

- With swapping, the total memory used by all processes can exceed the total physical memory in the system
 - Allows more programs to be run on the system at once, especially if many of these programs are usually blocked on I/O
 - (e.g. user applications waiting for user input)
- Unfortunately, swapping tends to take a <u>lot</u> of time
 - Even though the backing store is usually a fast disk, still much slower than main memory
- Standard swapping involves moving entire processes into or out of physical memory
 - For a large process, can easily take several seconds or more!
- Operating systems don't generally use standard swapping
 - Instead, focus on swapping *portions* of processes out of memory
 - Much faster than swapping entire processes out of memory

Swapping (2)

- Mobile processors generally have virtual memory support
- Mobile OSes usually don't implement swapping
 - Don't have a large backing store to use for swapping
 - Usually have a small flash memory with a limited number of writes
- Generally, when OS needs more memory for a process, it asks (or forces) other processes to relinquish memory
 - e.g. if a process is taking up too much memory, the OS kills it
 - iOS tends to be aggressive in reclaiming memory from processes
- Android will write application state to flash memory before killing a process, so that it can be restarted quickly
- In general, mobile application developers must be more careful about efficient memory (and other resource) usage

MMU: Relocation

- A simple strategy for the memory management unit: relocate all virtual addresses by a constant amount
 - A relocation register holds a constant, which is added to logical addresses to generate physical addresses
 - phys_addr = virt_addr + relocation
- Additionally, can use a limit register to enforce the upper bound on the process' virtual address space

if *virt_addr* \geq *limit*:

raise fault

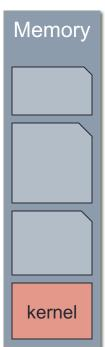
else:

```
phys_addr = virt_addr + relocation
```

 Interaction with these registers is protected: only the kernel is allowed to read and write these registers

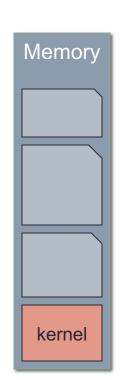
MMU: Relocation (2)

- Using this strategy:
 - Programs can be compiled with absolute addresses, e.g. starting at address 0 (or some other common starting point)
 - When a program is executed, the OS kernel can choose values for the corresponding process' relocation and limit registers based on the program's memory requirements
- Processes are isolated from each other, and from the kernel
- Using this kind of address translation mechanism gives us a contiguous memory allocation scheme
 - Each process occupies a single contiguous region of physical memory
 - Processes occupy adjacent regions of memory



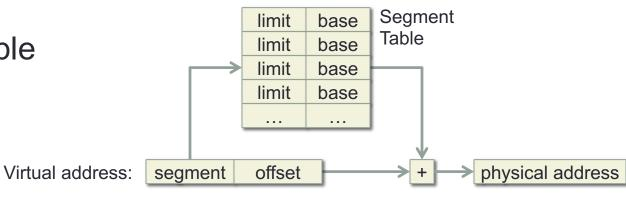
MMU: Relocation (3)

- Contiguous memory allocation mechanism is prone to fragmentation of physical memory
 - As processes terminate and other processes are started, must determine where to place each process in physical memory
 - Placement strategies are same as always, e.g. best fit, first fit, ...
 - (OS can use another strategy too; in a moment...)
- This mechanism also requires standard swapping
 - Not really possible to swap out parts of a process
- Does this virtual addressing mechanism allow shared memory areas?
 - phys_addr = virt_addr + relocation
- Not without great difficulty:
 - Two processes could be given overlapping regions, but it would complicate other parts of process management



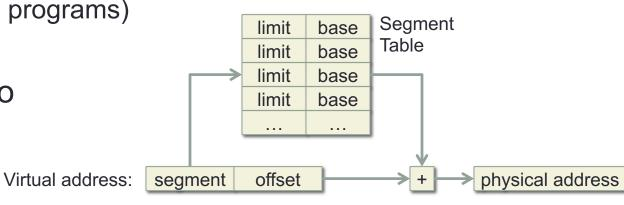
MMU: Segmentation

- A more advanced virtual address mapping technique is called segmentation
- Virtual addresses also include a segment number
 - Virtual address = segment number + offset within segment
- Segment number used to find an entry in **segment table**
- Similar mechanism to the relocation register:
 - Virtual offset is checked against the segment's limit; if limit is exceeded, then the MMU generates a fault
 - Otherwise, virtual address is added to the segment's base value to get a physical address
- Each process has its own segment table
 - Only manipulated by kernel



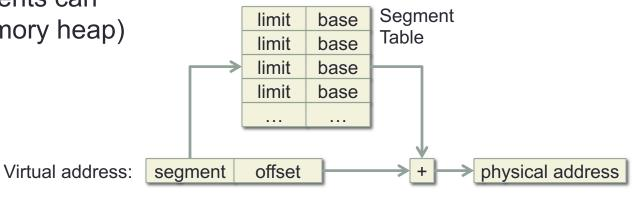
MMU: Segmentation (2)

- Segments can specify additional characteristics:
 - Read-only vs. read-write, executable code vs. data
 - MMU can also enforce these constraints
- Programs frequently contain different kinds of data
 - Program text (read-only, executable)
 - Constants/read-only data (read-only, not executable)
 - Global variables (read-write, not executable)
 - Memory heap
 - Program stack (or stacks, for multithreaded programs)
 - Shared libraries
- Segmentation matches more closely to what programs actually require



MMU: Segmentation (3)

- Segmentation allows a program's virtual memory to be non-contiguous in physical memory
 - Reduces physical memory fragmentation issues somewhat, but it will still become an issue over time
- Also supports shared memory areas very easily
 - Multiple processes can have segments with the same base and limit values, allowing access to the same physical memory area
- Still not particularly great for swapping processes
 - Could swap individual segments, but segments can easily be very large (e.g. program text, memory heap)

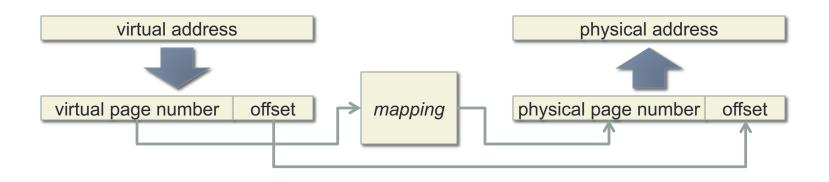


Compaction

- Both relocation register and segmented memory models can suffer from external fragmentation of physical memory
- OS can mitigate this by **compacting** physical memory:
 - Move programs within physical memory to create a single contiguous area of free memory
 - A program's code and data can be moved within physical memory, then the base address(es) can be adjusted to reflect new location
- Increases the number of processes that a system can run
- Clearly has a time impact on system performance
 - Particularly when large programs or data areas must be moved
- OS can perform compaction when system load is lighter
 - e.g. via a low-priority kernel thread
- Or, just force compaction when it can't be avoided

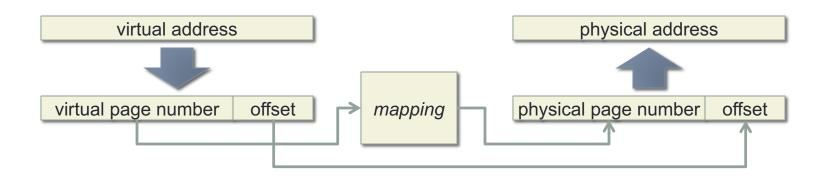
MMU: Paging

- Paging is the most common technique for mapping virtual addresses to physical addresses
 - Physical and virtual memory are divided into fixed-size blocks of a particular size, e.g. 4KiB, 8KiB, etc.
- Blocks of physical memory are called frames
- Blocks of virtual memory are called pages
- Every virtual page is mapped to a corresponding frame in physical memory



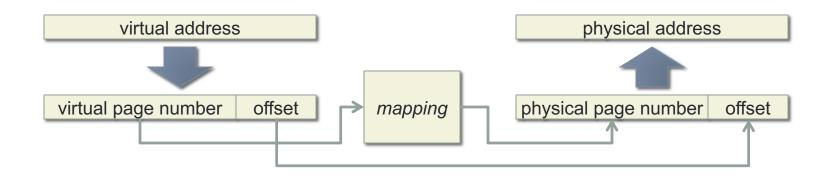
MMU: Paging (2)

- Paging causes no external fragmentation whatsoever
 - Memory is always allocated or released in page-size chunks
- Will have some limited amount of internal fragmentation
 - e.g. a process needs less than one page of space, but receives a whole page
- Motivates choice of a page size that is relatively small, but still large enough to make swapping reasonably efficient
 - Most allocations require a larger number of pages, reducing the actual internal fragmentation costs



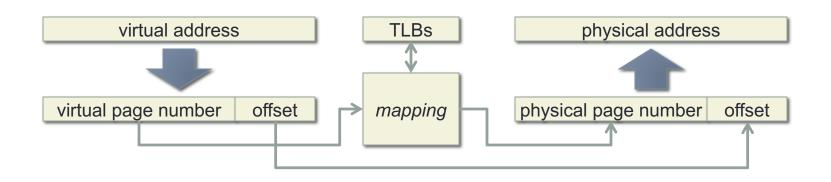
MMU: Paging (3)

- Some systems have a very small mapping of virtual pages to physical pages
 - Store this mapping in dedicated registers
- Example: DEC PDP-11
 - Address space: 16 bits (64KB)
 - Page size: 8KB (13 bits of addresses); only 8 pages total
 - Virtual to physical page mapping is stored in 8 registers



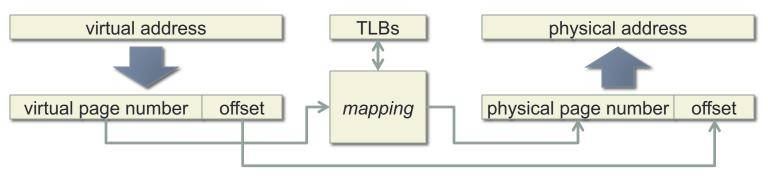
MMU: Paging (4)

- Most modern systems must support very large mappings in a page table
 - An entry for every virtual page, specifying the corresponding physical page
- This page table is stored in main memory...
 - Page table must be consulted for <u>every</u> memory access, including code and data access
 - Main memory is very slow, e.g. ~100 clocks per access
- MMUs include Translation Lookaside Buffers (TLBs) to maximize performance of address translation



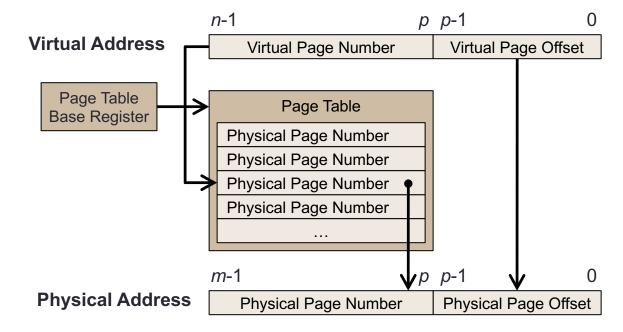
MMU: Paging (5)

- During address translation, the MMU checks the TLBs to see if the mapping is already cached
 - Frequently will be, if the program has good locality of access
- If not, the MMU suffers a TLB miss
 - Must look at the actual page table in memory to complete the address translation
- TLB misses can be resolved by hardware or by software
 - If page table format is simple, hardware can look up the information
 - Some CPUs can also fire a "TLB miss" interrupt to allow the OS kernel to resolve the TLB miss (much slower, obviously...)



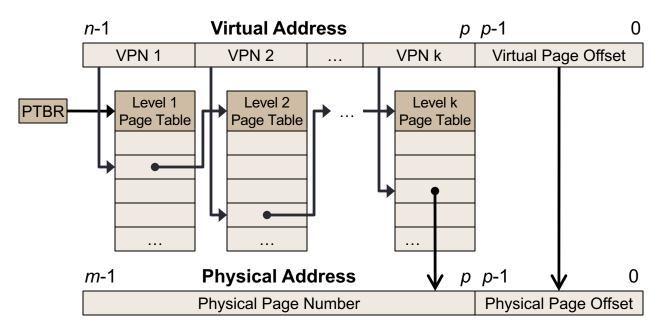
Simple Page Tables

- Simplest page table holds one entry for each virtual page
- As the size of the address space grows, the page table also becomes prohibitively large
- Example: IA32 address space = 32 bits (4GB)
 - Page size is 4KB; 1048576 entries in page table!
 - Entries are 32 bits; table takes up 4MB



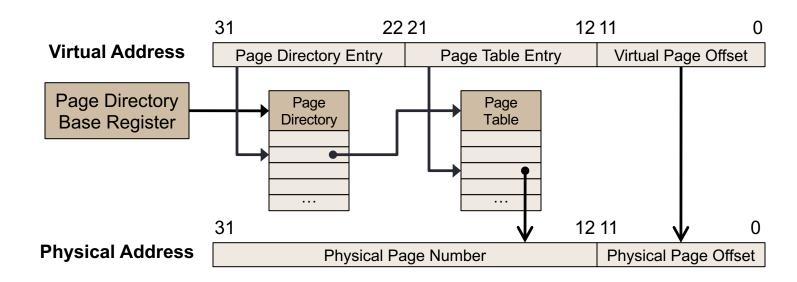
Hierarchical Paging

- To support larger address spaces, many systems use hierarchical paging
 - Page table is a sparse data structure
- Virtual page number is broken into parts each part is used to index a page table at a different level
- If a memory area is unused, the corresponding page table entries are empty



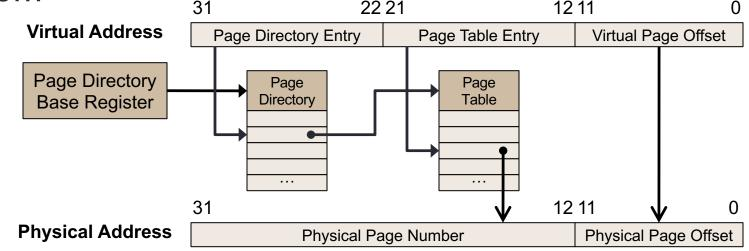
Hierarchical Paging (2)

- Example: IA32 has 32-bit (4GB) address space
 - 4KB pages; 12 bits of address are offset within page
 - 20 bits of address specify virtual/physical page number
- IA32 has a two-level page table hierarchy
 - Top 10 bits are used to index into the page directory
 - Next 10 bits are used to index into a second-level page table



Hierarchical Paging (3)

- Similarly, x86-64 has 48-bit address space
 - Also 4KB pages; 12 bits of address are offset within page
 - 36 bits of address specify virtual/physical page number
- x86-64 has a four-level page table hierarchy
 - Each level has 9 bits to specify the page-table index
- Problem: as address space grows, number of accesses for page-table lookup will clearly become prohibitive...
 31 2221 1211



Hashed Page Tables

- Some processors support hashed page tables
 - Virtual page number is hashed to find corresponding physical page
- Obvious issue: hash collisions in the page table
 - Must have some way of resolving hash collisions, e.g. overflow buckets or open addressing
 - Must store both the virtual page number and the corresponding physical page number to resolve collisions
- Systems with large address spaces can use clustered page tables
 - Entries in the hash table hold multiple virtual/physical mappings
 - e.g. a clustered page table might hold 16 virtual/physical mappings instead of just one
- Usually requires kernel intervention to resolve TLB misses
 - More advanced CPUs can do this in microcode on the processor

Inverted Page Tables

- Another solution to the "large page table" problem is **inverted page tables**
 - Instead of using a table that stores the virtual-to-physical mapping, store a physical-tovirtual mapping instead
- With traditional page tables, each process has its own page table...
- With inverted page tables, the entire system has one page table containing the mappings of <u>all</u> processes
- Problem: processes use virtual addresses...
 - Very difficult to find a process' virtual-to-physical mapping in the inverted page table
 - Frequently, such systems use a hashing mechanism on top of the inverted page table, to find the appropriate records
 - (PowerPC and UltraSPARC processors use this approach.)

Inverted Page Tables (2)

- Inverted page tables have a second problem:
 - Each physical page is mapped to <u>one</u> virtual page...
 - Providing shared memory on such systems is complicated
- A simple solution:
 - When the kernel dispatches to the current process, check if it has any shared memory areas it is using
 - If so, update the inverted page table to reflect that the physical pages are owned by the current process
 - When another process is scheduled, update the page table to show the pages as owned by the next process
- Various other solutions to this problem as well...

Next Time

Continue discussion of virtual memory and paging